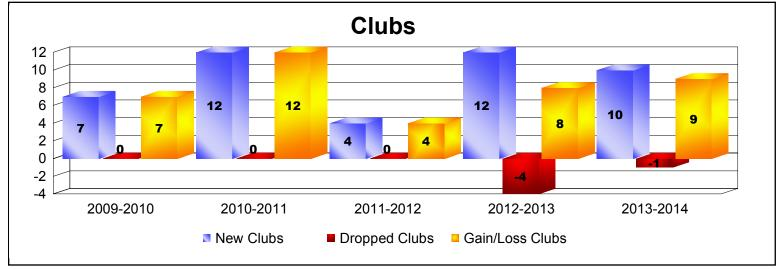
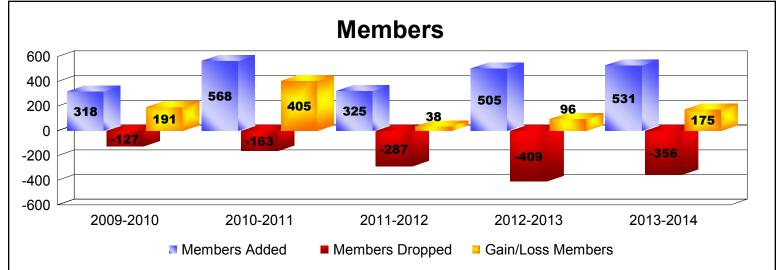
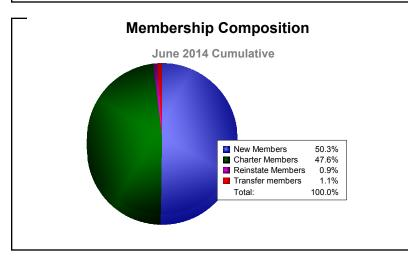
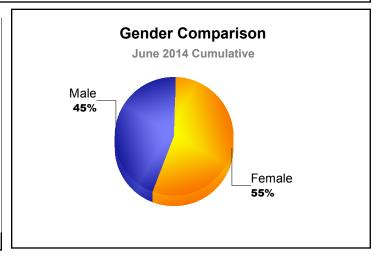
District 307B1 As of June 2014 Cumulative

Year	New Clubs	Dropped Clubs	Gain/ Loss Clubs	New Members	Charter Members	Reinstate Members	Transfer Members	Total Member Added	Total Members Dropped	Gain/ Loss Members
2009-2010	7	0	7	133	181	2	2	318	-127	191
2010-2011	12	0	12	261	303	3	1	568	-163	405
2011-2012	4	0	4	216	95	11	3	325	-287	38
2012-2013	12	-4	8	219	277	9	0	505	-409	96
2013-2014	10	-1	9	267	253	5	6	531	-356	175
Average	9	-1	8	219	222	6	2	449	-268	181









MBR0065 Page 1 of 1 9/2/2014 12:31:35PM